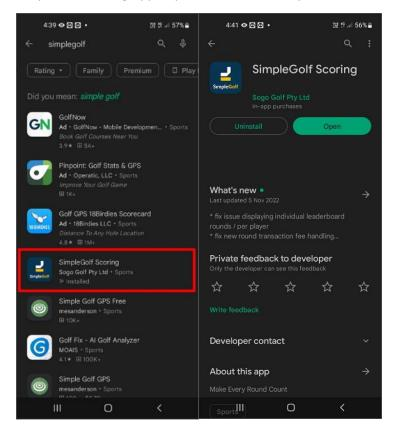


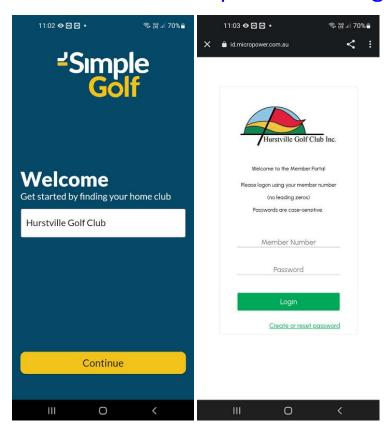
Searching "simplegolf" at either of the Google Play Store or Apple App Store should find the SimpleGolf Scoring App as per below, install as you would for any other app, then Open



Start typing in your club name and select from the dropdown box, then Continue

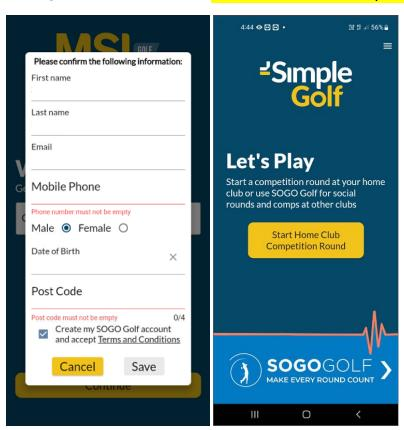
Enter your Member Number and Password as you would for the Member Portal, then Login, contact the club if you have issues logging in





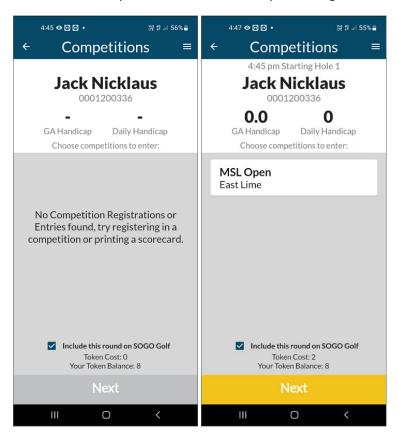
The scoring app is built in conjunction with SOGO Golf, fields will be auto populated with your member data, fill in any empty fields and Save

Your login is authenticated, select Start Home Club Competition Round





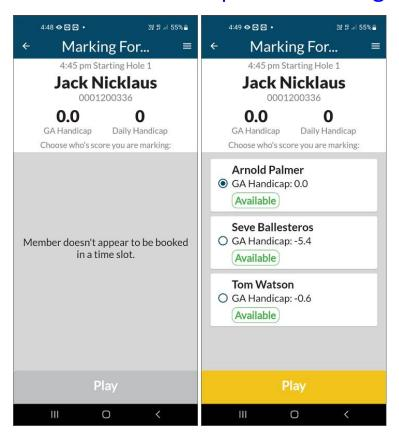
The Competitions you have been registered into will appear, if no competitions are found check with the club, then swipe down to refresh once you are registered, select Next



A tee booking is required, if you are not booked on the timesheet check with the club, when booked the other players in your timeslot will be listed

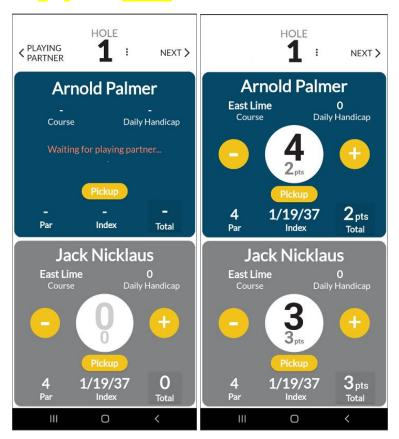
Select who's card you are marking and then select Play





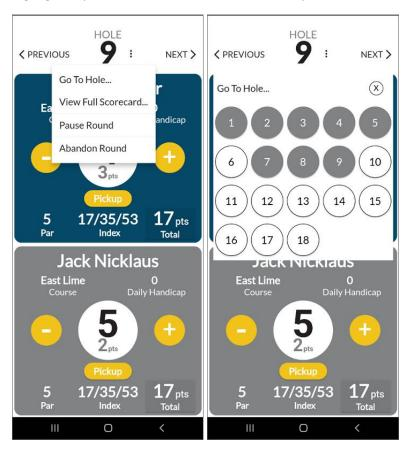
Once your playing partner registers you can commence scoring

Use + & - signs or Pickup to record your scores and select NEXT > after each hole





At any stage you can select the dropdown menu & Go To Hole to make a correction, this will highlight any unrecorded hole scores, when completed select View Full Scorecard



Swipe to view the front nine or back nine scores



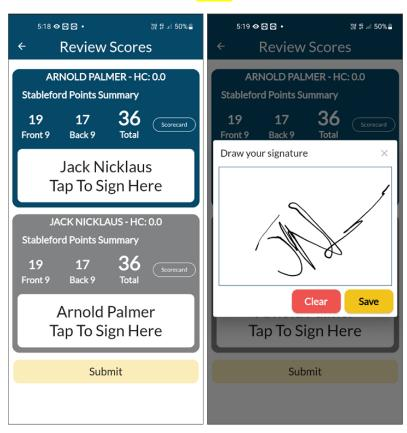
Touch the player names to toggle between the player and marker scores, touch the **X** to exit





When ready select SUBMIT ROUND > as prompted select Tap To Sign Here

Draw your signature and select Save



Select Submit, once successfully submitted select Done



